

SAFETY AND INSTRUCTIONAL LABELS ATTENTION! BECOME ALERT! YOUR SAFETY IS INVOLVED!

Replace Damaged or Missing Labels Immediately!



1 - PN 5CS50910

ACAUTION

- 1. Read and understand the Operator's Manual before using.
- 2. Tractor cab may not provide sufficient protection. See Tractor's Operator's Manual.
- 3. Stay away from chemicals, spray, and drift.
- 4. Before servicing or filling sprayer, lower all equipment to the ground, set the park brake, stop the engine, and remove the key.
- 5. Keep hands, feet, hair, and clothing away from moving parts.
- 6. Clear the area of bystanders before extending or folding booms.
- 7. Do not allow riders.
- 8. Keep others away.

2 - PN 5CS50927



WARNING

To avoid injury from chemical hazards due to eye and skin contact, inhalation, and ingestion, wear personal protective equipment. Read and follow chemical manufacturer's labels and instructions.

3 - 5CS50929

LS2006 60 GALLON LIQUID SPRAYER

Mfg Date: MM/DD/YYYY

Mass (Empty): 109 - 230 Lbs (49 - 104 Kg)

Mass (Laden): 651 - 793 Lbs (295 - 360 Kg)

Tank Volume: 60 Gal (227 L)

Max Working Pressure: 150 psi (10.3 Bar) Nominal Rotating Frequency: 540 RPM

ST50929

4 - Serial Number Tag

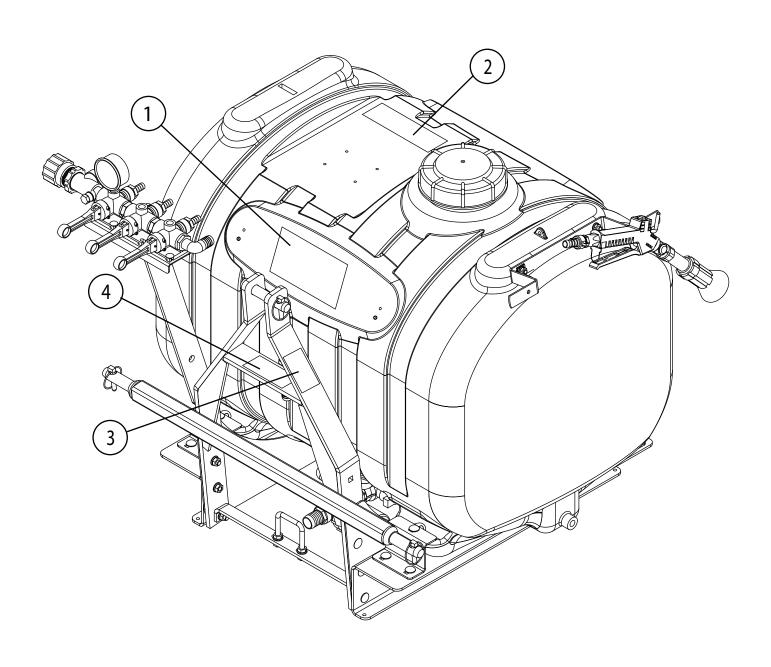




SAFETY AND INSTRUCTIONAL LABELS ATTENTION! BECOME ALERT! YOUR SAFETY IS INVOLVED! Replace Damaged or Missing Labels Immediately!

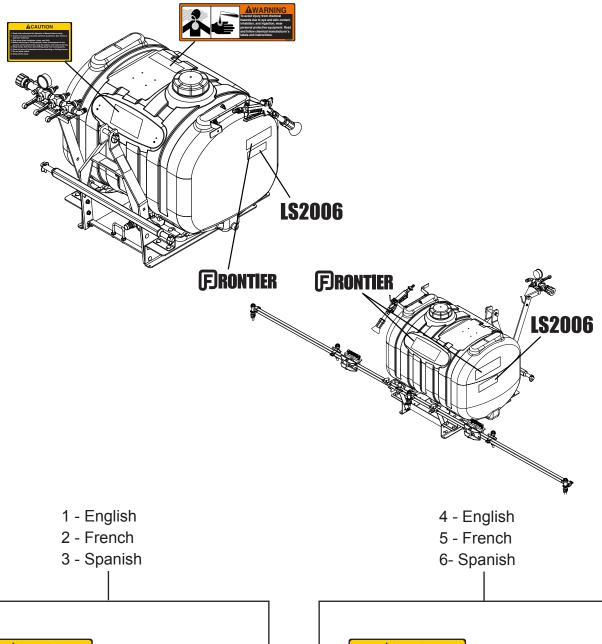


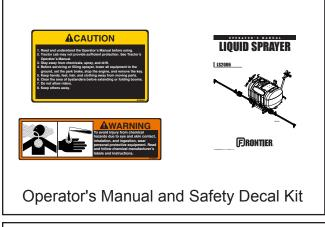
(Safety Decals continued from previous page)



PARTS DIAGRAMS

Safety Decals Kit and Model Decals







Safety Decals Kit and Model Decals

ITEM NO.	PART NUMBER	DESCRIPTION	QTY.	Note
1	5CS0025	OM and Safety Decal Kit - English	1	Includes
2	5CS0028	OM and Safety Decal Kit - French	1	Operator's
3	5CS0031	OM and Safety Decal Kit - Spanish	1	Manual, Caution Label and Warning Label
4	5CS43994	Replacement Decal Kit - English	1	Includes Qty. 3
5	5CS43995	Replacement Decal Kit - French	1	Frontier Decal,
6	5CS43996	Replacement Decal Kit - Spanish	1	Qty. 2 Model Decal, Caution Label and Warning Label